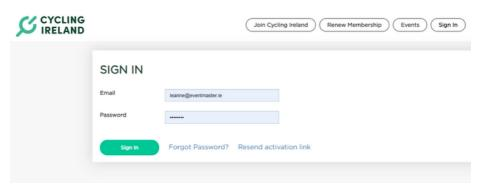


To renew your Cycling Ireland membership, a Club official can do this for you or you can follow the steps below to renew yourself..

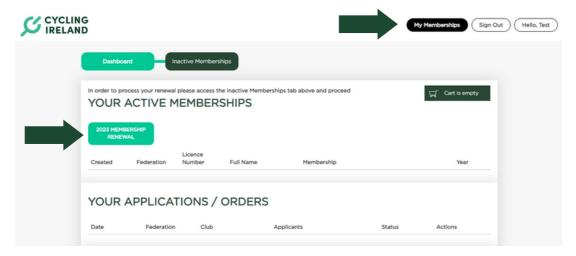
Go to membership.cyclingireland.ie and click on Sign In **OR** Renew/Activate Membership if you need to confirm which email is connected to your membership



Log in with your email and password.



In the My Memberships section of your account, Click on Membership Renewal

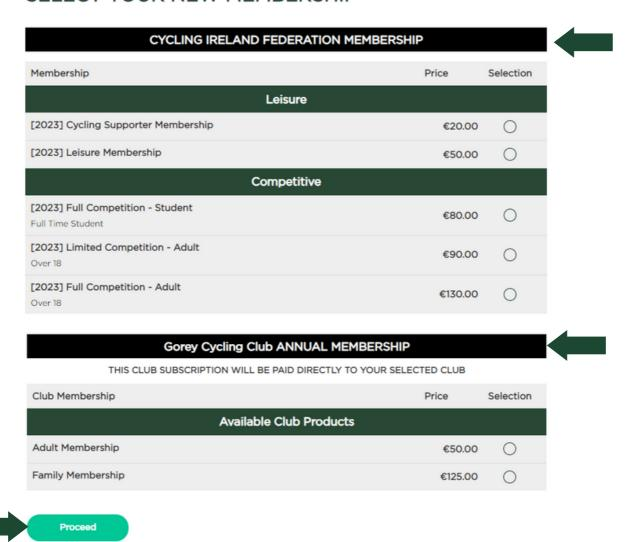




4

Select **One** option in Cycling Ireland Federation Membership, and One option from Club Membership Products. Then click **Proceed**.

SELECT YOUR NEW MEMBERSHIP

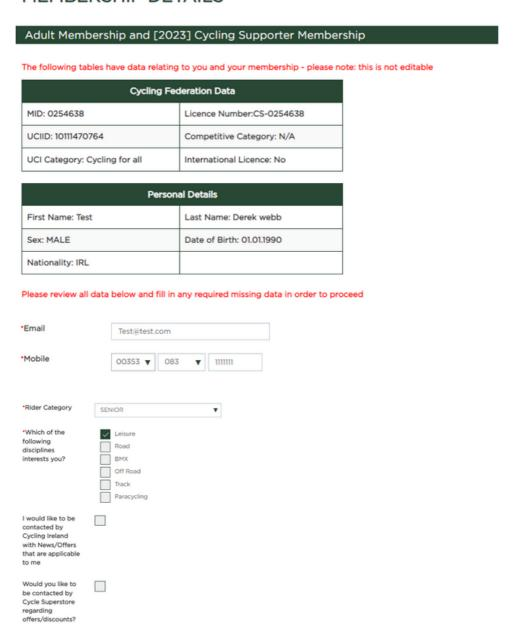




5

Your details from your previous membership will be carried over, please confirm these details and fill in all required questions.

MEMBERSHIP DETAILS

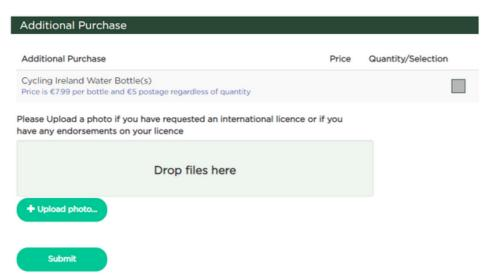




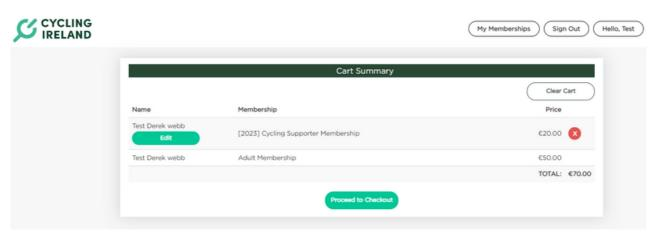
Read and Accept the Cycling Ireland Terms & Conditions

| Terms and Conditions | CYCLING IRELAND MEMBERSHIP TERMS & CONDITIONS | â |
|---|---|-----|
| | GENERALTERMS & CONDITIONS I hereby apply to be admitted as a member of Cycling Ireland, and agree that, if accepted, I will be bound by the Rules of the Federation. | |
| | I understand, and agree, that I participate in events, whether on the public highway | -// |
| * I accept Cycling Ireland Terms and | View in a popup window | |

Optionally you can include an additional purchase (if available) and upload any files (if applicable) and click **Submit**

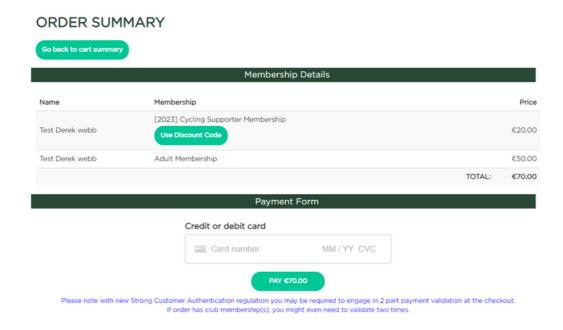


You will then be brought to your cart summary, When ready, click **Proceed to Checkout**





To complete the payment and finalise your membership renewal, enter in your payment details to complete the transaction.



Once paid, you will be brought back to the My Memberships section, where you're new membership will be active.

